

Curriculum Newsletter

Year 4 Term 4

Welcome to Term 4 everyone! We look forward to another exciting term with you all, full of amazing learning! This newsletter will give you a brief overview of what your child will be covering up until the Easter break. If you have any questions please speak with any member of the Senior Leadership Team in the morning or see your child's teacher at the end of the school day. If you think your conversation will require more time, please arrange a meeting with the teacher via the class email account.
As always, please email the main school account – <u>manorprimary@sgmail.org.uk</u> for any urgent matters or issues relating to attendance, school dinners, FOMS events etc. The class email is not read throughout the day as teachers are teaching and managing the class.

We would also like to remind our families that we are a nut-free school. Some of our children suffer with various allergies and so in order to keep everyone safe, we ask that you do not include food items containing nuts in your child's lunch box or as a break time snack. We would also like to reiterate that we encourage our KS2 children to bring in a healthy snack from home to have at break time. This may include a piece of fruit or a healthy cereal bar. Other snacks (such as crisps, biscuits and chocolate) are only to be eaten at lunch time if they are brought in at all. We also ask that no sweets, such as Haribo, are brought in at all. Thank you.

We ask that children come to school in their full school uniform. Please refer to our school website for further information on this - <u>https://www.themanorcofeprimary.org.uk/school-uniform</u>. Please also note our expectations on P.E kits — we have a supply of spare tops and jogging bottoms to lend to children if they are unable to wear the correct kit to school.


If you have any questions, please do get in touch.

<u>English</u>

In English this term we will be focussing on including direct speech between characters and accompanying



punctuation. We will be using Lauren Child's 'A princess and the pea' to base our writing on. Towards the end of term we will be moving on to non-fiction and working on a recount from a soldier's perspective documenting events from The Battle of Hastings.



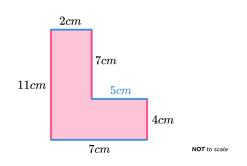
<u>Reading</u>

At the end of this newsletter, we have attached some question prompts you might want to use when you read with your child. If you have any questions about how to support your child at home please speak with your class teacher at the end of a school day.



<u>Maths</u>

In Maths this term we will develop our understanding of measure and perimeter. We will be practically using rulers to measure in mm and cm before advancing on to converting larger units of measure such as; km and m. After, we will be using our understanding of measure to calculate the perimeter of rectilinear shapes and final advancing onto polygons.



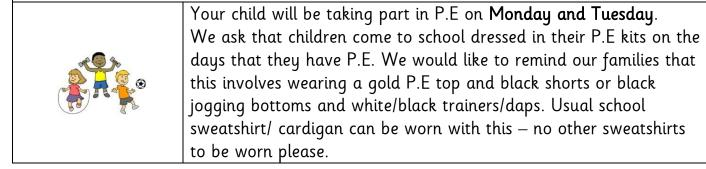
If you would like any information on how we teach these methods in class or guidance on how to support at home, please do not hesitate to speak to your class teacher.

<u>Topic Subjects</u>

Our Foundation Subject Topic this term is '1066!' We will be learning all about the two battles that took place this year; The Batlle of Stamford Bridge and The Battle of Hastings. We will be looking at who was involved, where they came from and focussing on The Bayeux Tapestry as a form of evidence for the Battle taking place. Within Science, we will be looking at rocks and soils and even have a workshop with dinosaurs to look forward to!

Please find below some of the key facts that your child will learn. We will use these facts in our quick recall quizzes and we will be referring back to them over the term. Ask your child about these questions at home to help them remember the knowledge!

- The Battle of Stamford Bridge involved the Anglo-Saxons and the Vikings.
- Harald Hardrada was the Viking leader, he was 'The last real Viking' and met his defeat during this battle.
- Harold Godwinson led the Anglo-Saxons, he met his defeat during the Battle of Hastings.
- William the Duke of Normandy led the Normans, he was victorious in the Battle of Hastings.
- William Duke of Normandy became known as William the Conqueror upon his success.
- William the Conqueror was crowned king of England at Westminster Abbey on Christmas day.



	Home learning Expectations
Spelling	Home Reading – We kindly ask that your child reads at least 5 times a week at
	home. Please prioritise this as this is proven to be the most impactful for children
	and their learning in school.
	Maths –Times Table Rock Stars practise (Years 2 to 6) – a total of at least 20
	minutes on 'Garage mode'.
	Spellings – Please practise the weekly spellings at home to support the learning in
TER A	school (Years 1-6) - around 15 minutes in total.
	Please ensure you record evidence of your home learning in your home learning
	books so that you receive your 'Home Learning Hero' time!
	We are excited to invite you to join us in our mission to foster a love for
	reading among our young learners at The Manor.
Ma mood	Reading is a fundamental skill that lays the foundation for a lifetime of
we need	learning. We are seeking parent/carer volunteers who can spare some
YOU	time to read with our children. Your support and enthusiasm can make a
	significant difference in their reading journey. If you can spare an hour
	or so a week to read with our brilliant readers, please contact the class
	teacher. Thank you!

-	Please ensure your child has a bottle of water at school every day.
a ware, happy dat	Also please make sure that their belongings including school uniform, PE kit, book bags, lunch boxes and water bottles are all clearly labelled with your child's name and class. Un-named uniform will be taken to the main entrance and put into lost property to be collected.
	We ask children not to bring toys or items from home into school unless invited to do so by their class teacher.

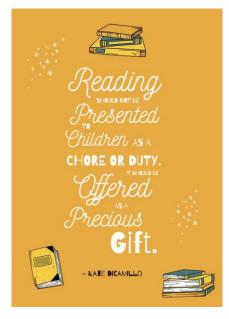
Year 4 Term 4 Key dates:

- 1st March Open Classroom at end of day (3pm)
- 7th March World Book Day (children can dress up as their favourite book character)
- 8th March World Book Day celebration in main hall at end of the day (from 3.15pm)
- 8th March FOMs Mother's Day Crafts in school
- 11th 15th March British Science Week
- $11^{\mbox{th}}$ March Bristol Dinosaur Project visiting Y4 in school
- 25^{th} and $26^{th}\ March-Parent & Carer Consultations$
- 27th March Easter Service @ St. Saviours Church 1.30pm

Question Prompts to use when reading with your child

The Book Introduction

Relate the story to the children's own experience (fiction) Tap into the children's prior knowledge of the subject (non-fiction) Very brief overview of the story without revealing too much Look at front cover and encourage prediction - Who? Where? What? Look at back cover and blurb Look at illustrations



Simple Comprehension Questions What do you think is happening here? What happened in the story? What might this mean? Through whose eyes is the story told?

Which part of the story best describes the setting?

What words and/or phrases do this?

Recall Questions

Where does the story take place? When did the story take place? What did he/she look like? Who was he/she? Where did he/she live? Who are the characters in the book? Where in the book would you find ...?



