

Curriculum Newsletter

Year 1 Term 4 2023/24

Welcome to Term 4 everyone! We look forward to another exciting term with you all, full of amazing learning! This newsletter will give you a brief overview of what your child will be covering up until the Easter break. If you have any questions please speak with any member of the Senior Leadership Team in the morning or see your child's teacher at the end of the school day. If you think your conversation will require more time, please arrange a meeting with the teacher via the class email account.

As always, please email the main school account — manorprimary@sgmail.org.uk for any urgent matters or issues relating to attendance, school dinners, FOMS events etc. The class email is not read throughout the day as teachers are teaching and managing the class.

We would also like to remind our families that we are a nut-free school. Some of our children suffer with various allergies and so in order to keep everyone safe, we ask that you do not include food items containing nuts in your child's lunch box or as a break time snack. We would also like to reiterate that as your child is in KS1, they receive a healthy snack provided by school. We therefore ask that all children in KS1 (Year R-2) **do not** bring in an additional snack. We also ask that no sweets, such as Haribo, are brought in at all. Thank you.

We ask that children come to school in their full school uniform. Please refer to our school website for further information on this - https://www.themanorcofeprimary.org.uk/school-uniform. Please also note our expectations on P.E kits — we have a supply of spare tops and jogging bottoms to lend to children if they are unable to wear the correct kit to school.

If you have any questions, please do get in touch.

<u>English</u>

In English this term we will be looking at Poetry and non fiction texts. We will be writing instructions. We will also be looking at the story The Bear and The Piano.



Maths

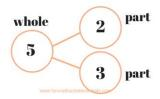
In Maths this term we will develop our understanding of place value. We will be counting forwards and backwards, identifying 1 more and 1 less of any given number and developing our understanding of the composition of numbers up to and

Reading

At the end of this newsletter, we have attached some question prompts you might want to use when you read with your child. If you have any questions about how to support your child at home please speak with your class teacher at the end of a school day.



including 50. We will also be developing our addition and subtraction understanding by exploring the part whole structure and bar models. We will be looking at the relationship between addition and subtraction.



If you would like any information on how we teach these methods in class or guidance on how to support at home, please do not hesitate to speak to your class teacher.

Topic Subjects

Our Foundation Subject Topic this term is 'The Land Down Under' We will be learning all Australia as a country and a continent. We will also be learning about food chains. We will then be finding out about Rosa Parks.

Please find below some of the key facts that your child will learn. We will use these facts in our quick recall quizzes and we will be referring back to them over the term. Ask your child about these questions at home to help them remember the knowledge!

- Australia is the smallest continent.
- The capital city of Australia is Canberra.
- Lots of animals are only found in Australia such as Koalas and Kangaroos.
- The first people in Australia were The Aborigines. These are indigenous people.
- Rosa Parks stood up for her rights and led a campaign against racism and segregation in USA.



Your child will be taking part in P.E on Wednesdays
We ask that children come to school dressed in their P.E kits on the
days that they have P.E. We would like to remind our families that
this involves wearing a gold P.E top and black shorts or black
jogging bottoms and white/black trainers/daps. Usual school

sweatshirt/ cardigan can be worn with this — no other sweatshirts to be worn please.

We will have forest school every week, usually on a Monday.



Home learning Expectations

Home Reading — We ask that your child reads at least 5 times a week at home. Please prioritise this as this is proven to be the most impactful for children and their learning in school.

Maths –Times Table Rock Stars practise (Years 2 to 6) – a total of at least 20 minutes on 'Garage mode'.

Children in Year 1 will complete a short 'Fluency Bee' worksheet to develop their fluency and consolidate learnt number facts.

Spellings — Please practise the weekly spellings at home to support the learning in school (Years 1-6) - around 15 minutes in total.

Please ensure you record evidence of your home learning in your home learning books so that you receive your 'Home Learning Hero' time!



We are excited to invite you to join us in our mission to foster a love for reading among our young learners at The Manor.

Reading is a fundamental skill that lays the foundation for a lifetime of learning. We are seeking parent/carer volunteers who can spare some time to read with our children. Your support and enthusiasm can make a significant difference in their reading journey. If you can spare an hour or so a week to read with our brilliant readers, please contact the class teacher. Thank you!



Please ensure your child has a bottle of water at school every day.

Also please make sure that their belongings including school uniform, PE kit, book bags, lunch boxes and water bottles are all clearly labelled with your child's name and class.

Un-named uniform will be taken to the main entrance and put into lost property to be collected.

We ask children not to bring toys or items from home into school unless invited to do so by their class teacher.

Year 1 Term 4 Key dates:

1st March – Open Classroom at end of day (3.00pm)

7th March — World Book Day (children can dress up as their favourite book character)

8th March — World Book Day celebration in main hall at end of the day (from 3.15pm)

8th March – FOMs Mother's Day Crafts in school 11th – 15th March – British Science Week 25th and 26th March – Parent & Carer Consultations 27th March – Easter Service @ St. Saviours Church 1.30pm





The Book Introduction

Relate the story to the children's own experience (fiction)

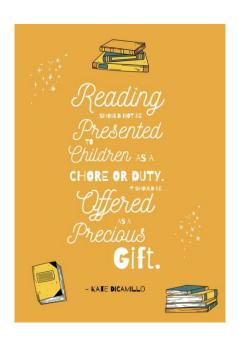
Tap into the children's prior knowledge of the subject (non-fiction)

Very brief overview of the story without revealing too much

Look at front cover and encourage prediction - Who? Where? What?

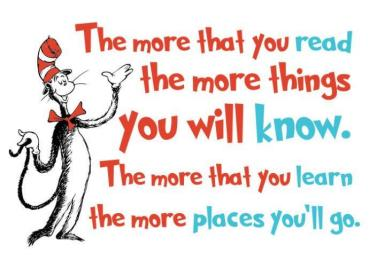
Look at back cover and blurb

Look at illustrations



Simple Comprehension Questions
What do you think is happening here?
What happened in the story?
What might this mean?
Through whose eyes is the story told?
Which part of the story best describes the setting?

What words and/or phrases do this? What part of the story do you like best?



Recall Questions

Where does the story take place?
When did the story take place?
What did he/she look like?
Who was he/she?
Where did he/she live?
Who are the characters in the book?
Where in the book would you find ...?



Investigative Questions

What makes you think that?
What words give you that impression?
How do you feel about...?
Can you explain why ...?
I wonder what the writer intended?
I wonder why the writer decided to...?
What do these words mean and why do you think the author chose them?
Has the author used adjectives to make this character funny?
Why did the author choose this setting?